0

This site is being upgraded. It's an early, in-progress version of an improved ESF Transparency Portal.

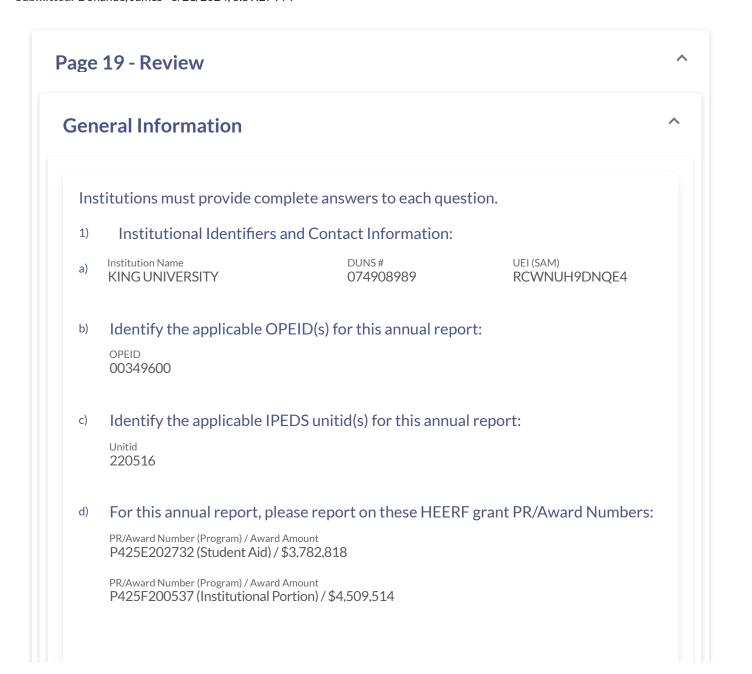


ESF / ESF Reporting / HEER - 074908989 - Year Four - Page 19 - Review

HEER

Recipient Reporting Data Collection - Year Four

Submitted: Donahue, James - 6/21/2024, 3:59:27 PM



2) Did you expend all of your HEERF I, II, & III funds available prior to the end of the reporting period, making this your final annual report?



If your institution did not expend all available HEERF grant funds by the end of the reporting period, and will not have any HEERF expenditures to report after the current reporting period (including, for example, because funds have expired), please respond "YES" indicating that this will be your final annual report.

Websites

^

- 3) Reporting on institution websites:
 - a) HEERF quarterly reporting webpage URL:

Quarterly Reporting URL https://www.king.edu/news/coronavirus/

b) Student and Institutional Portion Reporting: Provide all active website URLs posted by your campus, or by the institution on behalf of your campus(es), as required by the public posting requirement from the May 13, 2021 notice in the Federal Register² for the student and institutional portion including any active URLs that provide archived information.³

²See https://www.federalregister.gov/d/2021-10196

https://www.king.edu/news/coronavirus/

³Include active landing/portal page(s) for quarterly reporting webpage(s). In addition, report any active quarterly reporting webpage(s) not referenced or linked from landing or portal pages including those that were published prior to quarterly reporting guidance

(https://www2.ed.gov/about/offices/list/ope/heerfquarterlyreport2022.pdf)

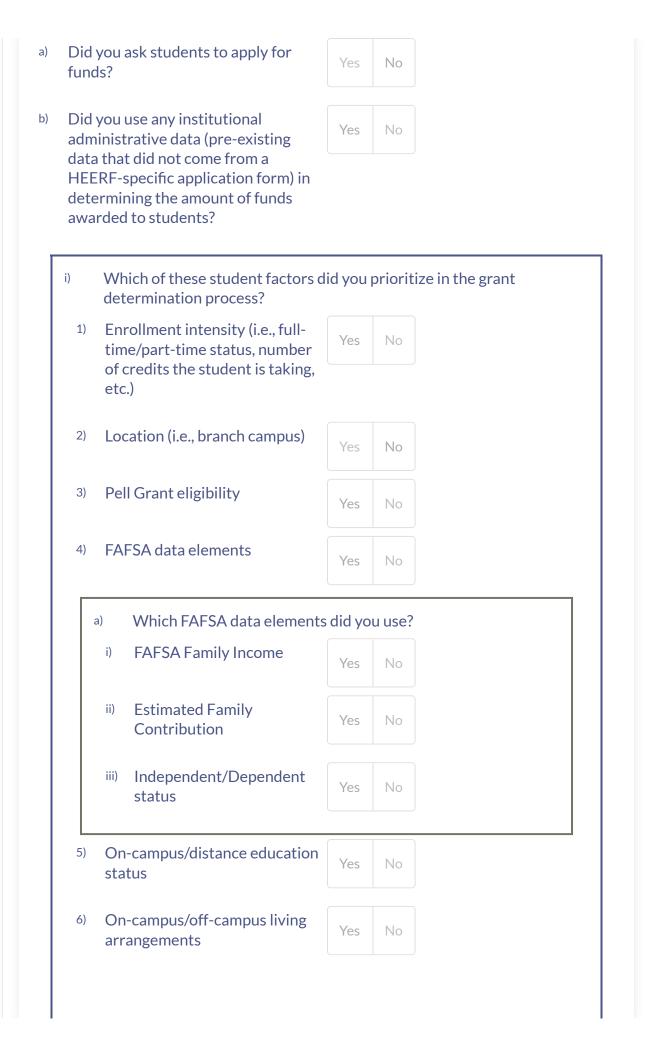
How Aid Helped



- 4) How has HEERF helped your institution and your students?
 - a) HEERF enabled my institution to continue offering planned programs (i.e., programs of study listed in our course catalog) that were at risk of discontinuation due to pandemic-related factors

	Disagree	Neutral	Agree	Strongly agree	N/A	Unable to Determine
						uition, fees, books, supplies grants, merit scholarships)
c) HEERF en with electr					led by	providing them
Strongly disagree	Disagree	Neutral	Agree	Strongly agree	N/A	Unable to Determine
	-			Strongly agree faculty, staff, ere at risk of un		
		-				
contractor pandemic- Strongly disagree		-	Agree	Strongly agree	N/A	Unable to Determine
pandemic- Strongly disagree f) HEERF en	Disagree abled my ir	Neutral	to purch	Strongly agree nase COVID tes dents and facul	sts, hea	

5) How did your institution determine which students received emergency financial aid grants to students and how much each student would receive? Please indicate if any of the following strategies were used at least once during the reporting period





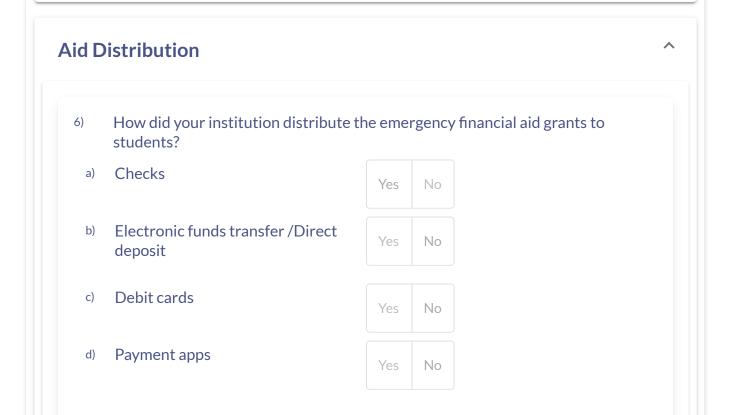
c) Did your institution use a specific methodology to calculate award amounts that is captured in a flowchart, set of equations, a formula, or other documentation?



Upload PDF/MS Word document instructions, directions, or guidance. Include screenshots of relevant websites

The grantee has uploaded 2 file(s) in response to this question.

File Name	Size	Last Modified
cares iii refunds updated working 03312023.pdf	1.5 MB	6/18/2024, 12:13:40 PM
letter to students-write offs.docx	12.4 KB	6/18/2024, 12:13:39 PM



Yes No

Emergency Grants - Guidance

7) Did your institution provide any instructions, directions, or guidance to students (e.g., FAQs) about the emergency financial aid grants upon disbursement?



Upload PDF/MS Word document instructions, directions, or guidance. Include screenshots of relevant websites

The grantee has uploaded 1 file(s) in response to this question.

File Name		Size	Last Modified
student-quarter	ly-report-for-march-31-	34.5	6/18/2024, 12:27:13
2023-1.pdf		KB	PM

Emergency Grants - Counts, Student, and Institution Funds

- ch did
- What percentage of students received emergency grants and how much did students receive in emergency grants by fund type and student type?

 Note: Institutions must provide complete answers to each question.
- a) Complete the following table:
 - When IPEDS definitions apply (categories labeled with "(IPEDS categories)" in the form), use the same category for each student that is used to report to IPEDS. For the second and third annual HEERF reports (reporting on calendar years 2021 and 2022 in early 2022 and early 2023 respectively), if a student is not reported to IPEDS, for example because they are not enrolled for credit in courses that could lead to an award, then report that student under "Students not categorized in IPEDS." In the fourth, and fifth annual HEERF reports "Students not categorized in IPEDS" will no longer be an option in the form and institutions will need to track all of their students (regardless of if they would be included in IPEDS enrollment counts) and categorize them using the IPEDS classification methodology

Emergency Financial Aid Grants Awarded to Students: Report only disbursements related to Emergency Financial Aid Grants including using those grants to satisfy outstanding accounts.

Any disbursements unrelated to Emergency Financial Aid Grants should not be included in the reported expenditures

	Undergraduate ₆ full-time ₈ Pell grant recipients ₉	Undergraduate ₆ full-time ₈ Non- Pell grant recipients ₁₀	Undergraduate ₆ part-time Pell grant recipients	Undergraduate ₆ part-time Non- Pell grant recipients	Gra full reci
Number of Students How many students were enrolled? (unduplicated count for the reporting period)	Number	Number	Number	Number	Numbo
	582	632	75	223	259
Number of HEERF Student Recipients - Emergency Grants to Students (unduplicated) How many students received HEERF emergency financial aid grants? (unduplicated across all HEERF sections)	Number	Number	Number	Number	Numbo
	383	115	40	23	101
HEERF (a)(1) Student Aid Portion Amount Disbursed What was the amount disbursed directly to students as	Amount \$ 368,690.00	Amount \$87,025.00	Amount \$22,665.00	Amount \$ 12,940.00	Amoui \$ 92,

	Undergraduate ₆ full-time ₈ Pell grant recipients ₉	Undergraduate ₆ full-time ₈ Non- Pell grant recipients ₁₀	Undergraduate ₆ part-time Pell grant recipients	Undergraduate ₆ part-time Non- Pell grant recipients	Gra full reci
Emergency Financial Aid Grants?					
HEERF (a)(1) Student Aid Portion Amount Disbursed What was the amount of Emergency Financial Aid Grants applied to satisfy student's outstanding account balance upon receiving affirmative written consent from students to do so? If funds were not used for this purpose, report \$0. Include only amounts that benefited students who directly received Emergency Financial Aid Grants.	Amount \$ 0.00	Amount \$ 0.00	Amount \$ 0.00	Amount \$ 0.00	Amoui \$ 0.0

	Undergraduate ₆ full-time ₈ Pell grant recipients ₉	Undergraduate ₆ full-time ₈ Non- Pell grant recipients ₁₀	Undergraduate ₆ part-time Pell grant recipients	Undergraduate ₆ part-time Non- Pell grant recipients	Gra full reci
HEERF (a)(1) Institutional Portion Amount Disbursed What was the amount disbursed directly to students as Emergency Financial Aid Grants?	Amount \$ 0.00	Amount \$ 0.00	Amount \$ 0.00	Amount \$ 0.00	Amou \$ 0.0
HEERF (a)(1) Institutional Portion Amount Disbursed What was the amount of Emergency Financial Aid Grants applied to satisfy student's outstanding account balances upon receiving affirmative written consent from students to do so? If funds were not used for this purpose, report \$0. Include only amounts that	Amount \$ 0.00	Amount \$0.00	Amount \$0.00	Amount \$ 0.00	Amou \$ 0.0

	Undergraduate ₆ full-time ₈ Pell grant recipients ₉	Undergraduate ₆ full-time ₈ Non- Pell grant recipients ₁₀	Undergraduate ₆ part-time Pell grant recipients	Undergraduate ₆ part-time Non- Pell grant recipients	Gra full reci
benefited					
students who					
directly received					
Emergency Financial Aid					
Grants.					
If funds were used					
to discharge					
account balances					
as lost revenue					
using institutional					
funds without					
affirmative written					
consent, do not report here, report					
in 9b as unpaid					
student accounts					
receivable or other					
student account					
debts.					

⁶For students in both undergraduate and graduate categories, classify as a graduate student.

Emergency Grants - (a)(2), (a)(3), and (a)(4) Funds

Your institution did not receive an award from these programs.

⁷Students that are not considered undergraduate or graduate students, for example, non-credit students.

⁸For students who had multiple enrollment intensities, classify as full-time.

 $^{^{9}}$ Designate the student as a Pell grant recipient if the student was a Pell grant recipient at any time within the applicable reporting period.

¹⁰Includes non-FAFSA filers.

What percentage of students received emergency grants and how much did students receive in emergency grants by fund type and student type?

Note: Institutions must provide complete answers to each question.

a) Complete the following table:

When IPEDS definitions apply (categories labeled with "(IPEDS categories)" in the form), use the same category for each student that is used to report to IPEDS. For the second and third annual HEERF reports (reporting on calendar years 2021 and 2022 in early 2022 and early 2023 respectively), if a student is not reported to IPEDS, for example because they are not enrolled for credit in courses that could lead to an award, then report that student under "Students not categorized in IPEDS." In the third, fourth, and fifth annual HEERF reports "Students not categorized in IPEDS" will no longer be an option in the form and institutions will need to track all of their students (regardless of if they would be included in IPEDS enrollment counts) and categorize them using the IPEDS classification methodology

Emergency Financial Aid Grants Awarded to Students: Report only disbursements related to Emergency Financial Aid Grants including using those grants to satisfy outstanding accounts. Any disbursements unrelated to Emergency Financial Aid Grants should not be included in the reported expenditures

	Undergraduate ₆ full-time ₈ Pell grant recipients ₉	Undergraduate ₆ full-time ₈ Non- Pell grant recipients ₁₀	Undergraduate ₆ part-time Pell grant recipients	Undergraduate ₆ part-time Non- Pell grant recipients	Graduat full-time recipien
Minimum and maximum award Minimum (non-zero amount) combined (combined across HEERF funds) amount awarded to any one student who received any HEERF funds.	Amount \$ 260.00	Amount \$ 410.00	Amount \$ 260.00	Amount \$ 205.00	Amount \$ 465.00
Minimum and maximum award	Amount \$ 1,025.00	Amount \$ 1,025.00	Amount \$ 1,025.00	Amount \$ 1,025.00	Amount \$ 1,025.00

	Undergraduate ₆ full-time ₈ Pell grant recipients ₉	Undergraduate ₆ full-time ₈ Non- Pell grant recipients ₁₀	Undergraduate ₆ part-time Pell grant recipients	Undergraduate ₆ part-time Non- Pell grant recipients	Graduat full-time recipien
Maximum combined (combined across HEERF funds) amount awarded to any one student who received any HEERF funds.					
HEERF Amount of Grants Disbursed What was the amount of grants disbursed to students through all HEERF funds?	Amount \$368,690.00	Amount \$87,025.00	Amount \$22,665.00	Amount \$12,940.00	Amount \$92,920.00
Average HEERF Amount Awarded Among students who received HEERF emergency financial aid grants, what was	Amount \$962.64	Amount \$756.74	Amount \$566.63	Amount \$562.61	Amount \$920.00

	Undergraduate ₆ full-time ₈ Pell grant recipients ₉	Undergraduate ₆ full-time ₈ Non- Pell grant recipients ₁₀	Undergraduate ₆ part-time Pell grant recipients	Undergraduate ₆ part-time Non- Pell grant recipients	Graduat full-time recipien
the average award amount per student?					

⁶For students in both undergraduate and graduate categories, classify as a graduate student.

Emergency Grants - Title IV

- What percentage of students received emergency grants and how much did students receive in emergency grants by fund type and student type?

 Note: Institutions must provide complete answers to each question.
- b) Among the students enrolled in your institution, how many were NOT Title IV eligible throughout their enrollment during the reporting period?

 Enrolled Students Not Eligible 285

Based on the Department's Final Regulations issued on May 14, 2021 (86 FR 26608, available at https://www.federalregister.gov/d/2021-10190), students are not required to be eligible for Title IV student financial aid in order to receive HEERF emergency financial aid grants. Title IV eligibility for this question is based on the number of students for whom the institution has received an Institutional Student Information Record (ISIR) plus the number of students who completed any alternative form developed by the institution. In reporting these data, students should be classified as Title IV eligible if they were determined to be Title IV eligible at any point during the reporting period.

⁷Students that are not considered undergraduate or graduate students, for example, non-credit students.

 $^{^{8}}$ For students who had multiple enrollment intensities, classify as full-time.

⁹Designate the student as a Pell grant recipient if the student was a Pell grant recipient at any time within the applicable reporting period.

¹⁰Includes non-FAFSA filers.

- The percentage of students enrolled in your institution who were NOT Title IV eligible throughout their enrollment during the reporting period is Percentage of Enrolled Students Not Eligible 15.50%
- c) Among students who received emergency financial aid grants, how many were NOT Title IV eligible throughout their enrollment during the reporting period?

 Students Not Eligible Who Received Grants
 1
 - i) The percentage of students who received emergency financial aid grants who were not Title IV eligible throughout their enrollment during the reporting period is

Percentage of Students Not Eligible Who Received Grants 0.15%

Emergency Grants - Race/Ethnicity

- What percentage of students received emergency grants and how much did students receive in emergency grants by fund type and student type?

 Note: Institutions must provide complete answers to each question.
 - d) What number of students were enrolled, what number received emergency grants, and how much grant aid did the students receive by IPEDS race/ethnicity categories?

Race/Ethnicity (IPEDS categories)	Enrolled student count (unduplicated)	Number of students who received at least one Emergency Financial Aid Grant (unduplicated)	What was the total amount of Emergency Financial Aid Grants disbursed to students through all HEERF funds?	Average HEERF Amount Awarded
American Indian or Alaska Native	Count 11	Number 4	Amount \$ 3,385.00	Amount \$846.25
Asian				

	Count	Number	Amount	Amount
	13	6	\$ 5,230.00	\$871.67
Black or African	Count	Number	Amount	Amount
American	109	48	\$41,380.0	\$862.08
Hispanic/Latino	Count 38	Number O	Amount \$ 0.00	Amount
Native Hawaiian or Other Pacific Islander	Count 8	Number 2	Amount \$ 2,050.00	Amount \$1,025.00
White	Count	Number	Amount	Amount
	1,417	565	\$496,935.	\$879.53
Two or more races	Count	Number	Amount	Amount
	56	19	\$ 15,945.0	\$839.21
Race/ethnicity unknown	Count	Number	Amount	Amount
	114	33	\$ 28,000.0	\$848.48
Nonresident alien	Count 73	Number O	Amount \$ 0.00	Amount
Students not categorized in IPEDS	Count O	Number O	Amount \$0.00	Amount

Emergency Grants - Gender and Age

8) What percentage of students received emergency grants and how much did students receive in emergency grants by fund type and student type?

Note: Institutions must provide complete answers to each question.

e) What number of students were enrolled, what number received emergency grants, and how much grant aid did the students receive by IPEDS gender categories?

Gender/Age (IPEDS categories)	Enrolled student count (unduplicated)	Number of students who received at least one Emergency Financial Aid Grant (unduplicated)	What was the total amount of grants disbursed to students through all HEERF funds?	Average HEERF Amount Awarded
Men	Count	Number	Amount	Amount
	679	200	\$ 173,875.	\$869.38
Women	Count	Number	Amount	Amount
	1,160	477	\$ 419,050.	\$878.51
Students not categorized in IPEDS	Count 0	Number O	Amount \$ 0.00	A

f) What number of students were enrolled, what number received emergency grants and how much grant aid did the students receive by IPEDS age categories?

Institutions should follow IPEDS Fall enrollment guidelines (https://nces.ed.gov/ipeds/use-the-data/survey-components/8/fall-enrollment) for when to capture a student's age. For example, institutions operating on a traditional academic year calendar (semester, trimester, quarter, or 4-1-4) report Fall enrollment as of the institution's official fall reporting date or October 15. Institutions operating on a calendar that differs by program or that enrolls students on a continuous basis (referred to as program reporters) report Fall enrollment as students enrolled any time during the period August 1 and October 31.

Ages 25 and older	Count 727	Number 321	Amount \$ 275,725.	Amount \$858.96
Ages 24 and younger	Count 1,112	Number 356	Amount \$ 317,200.	Amount \$891.01
Age not available in administrative records (e.g.,	Count O	Number O	Amount \$0.00	Amount

IPEDS,	FAFSA,
etc.)	

Institutional Expenditures

- 9) Institutional expenditures
- a) Provide the total amount of HEERF funds expended during the reporting period on each of the following categories:

Providing additional Emergency Financial Aid Grants to students.

Amount in (a)(1) institutional do... So.00

Amount in (a)(2) dollars, if applic... So.00

Amount in (a)(3) dollars, if applic... So.00

Explanatory Notes

N/A

Using Emergency Financial Aid Grants to cover student outstanding account balances for costs such as debt forgiveness, room, board, tuition, or fees.

Amount in (a)(1) institutional do... \$0.00 Amount in (a)(2) dollars, if applic... \$0.00 \$0.00 \$0.00

Indirect cost recovery/facilities and administrative costs charged on the grants.

Amount in (a)(1) institutional do... \$0.00 Amount in (a)(2) dollars, if applic... \$0.00 \$0.00 \$0.00

Explanatory Notes N/A

Covering the cost of providing additional technology hardware to students, such as laptops or tablets, or covering the added cost of technology fees.

Amount in (a)(1) institutional do $\$ 0.00$	Amount in (a)(2) dollars, if applic \$ 0.00	Amount in (a)(3) dollars, if applic. \$ 0.00
Explanatory Notes N/A		4
Providing or subsidizing faculty to transition to a	g the costs of high-speed an online environment.	internet to students or
Amount in (a)(1) institutional do $$0.00$	Amount in (a)(2) dollars, if applic $$0.00$	Amount in (a)(3) dollars, if applic. \$0.00
Explanatory Notes N/A		
		/,
infections or campus inf Amount in (a)(1) institutional do \$ 0.00	to leave campus early due terruptions. Amount in (a)(2) dollars, if applic \$ 0.00	Amount in (a)(3) dollars, if applic \$0.00
Explanatory Notes N/A		
	e to reduce density in eat to add hours to food serv stancing.	
Amount in (a)(1) institutional do \$ 0.00	Amount in (a)(2) dollars, if applic \$ 0.00	Amount in (a)(3) dollars, if applic \$0.00
Explanatory Notes N/A		

Costs related to operating additional class sections to enable social distancing, such as those for hiring more instructors and increasing campus hours of operations.

Amount in (a)(1) institutional do \$ 0.00	Amount in (a)(2) dollars, if applic \$ 0.00	Amount in (a)(3) dollars, if applic \$ 0.00
Explanatory Notes N/A		
The Consolidated Appropriations March 15, 2022, expanded the al (a)(2) programs (ALN 84.425J; T8 (a)(2) grant funds now may expen construction related to preventing commencing any renovations, cor funds, grantees must receive appr	on, and Real Property Property Act, 2022 (P.L. 117-103), signed in lowable uses of funds for IHEs that 4.425K; 84.425L; 84.425M). Speed them on the acquisition of real property projects struction, or real property projects soval for the project from the Depart (s) of construction, renovation, and	to law by President Biden on received funds under the HEERF ifically, IHEs that received HEERF operty, renovations, or he coronavirus. Before supported by HEERF (a)(2) grant ment.
Amount in (a)(2) dollars, if applicable \$ 0.00	e	
Explanatory Notes N/A		
supplies (such as labora number of students sha	enting additional instructory equipment or compl ring equipment or suppli me for disinfection betwe	uters) to reduce the es during a single class
Amount in (a)(1) institutional do \$ 0.00	Amount in (a)(2) dollars, if applic \$ 0.00	Amount in (a)(3) dollars, if applic \$ 0.00
Explanatory Notes N/A		4

Purchasing faculty and staff training in online instruction; or paying additional funds to staff who are providing training in addition to their regular job responsibilities.

Amount in (a)(1) institutional do... \$ 0.00

Amount in (a)(2) dollars, if applic... \$ 0.00

Amount in (a)(3) dollars, if applic... \$ 0.00

Explanatory Notes N/A		
		l.
enable distance learnin	renting additional equipn g, or upgrading campus w ng lots or public spaces, e	vi-fi access or extending
Amount in (a)(1) institutional do $$0.00$	Amount in (a)(2) dollars, if applic \$ 0.00	Amount in (a)(3) dollars, if applic. \$ 0.00
Explanatory Notes N/A		<i>(</i> -
coronavirus in accordar Include campus safety and operat	e-based practices to monince with public health guitions activities here. To the extent the those activities in the explanatory	delines. nat campus safety and operations
Amount in (a)(1) institutional do $\$ 0.00$	Amount in (a)(2) dollars, if applic \$ 0.00	Amount in (a)(3) dollars, if applications \$0.00
Explanatory Notes N/A		4
opportunity to receive a unemployment of a fam	each to financial aid appli a financial aid adjustment nily member or independe ed in section 479A of the	cants about the t due to the recent ent student, or other
Amount in (a)(1) institutional do $$0.00$	Amount in (a)(2) dollars, if applic \$ 0.00	Amount in (a)(3) dollars, if applications \$0.00
Explanatory Notes N/A		
		li

Replacing lost revenue from all sources.

Please see the Department's HEERF Lost Revenue FAQs (March 19, 2021) for more information regarding what may be appropriately included in an estimate of lost revenue.

Explanatory Notes Reimbursing Lost Revenue-Student account balance write-off's Other Uses of (a)(1) Institutional Portion funds. Amount in (a)(1) institutional do... \$5,575.00 **Explanatory Notes** Reimbursement for mental health counseling sessions to students Other uses of (a)(2) or (a)(3) funds, if applicable. Amount in (a)(2) dollars, if applic... Amount in (a)(3) dollars, if applic... \$0.00 \$0.00 **Explanatory Notes** N/A Annual Institutional Expenditures for each Program Amount in (a)(1) institutional do... Amount in (a)(2) dollars, if applic... Amount in (a)(3) dollars, if applic... \$55,101.00 \$0.00 \$0.00 **Total of Institutional Annual Expenditures** Amount in all institutional dollars \$55.101.00 **Lost Revenue** Estimate how much of the lost revenue reported above came from revenue lost from each of the following sources: These categories are the categories described in Question 3 of the HEERF Lost Revenue FAQs (March 19, 2021,

Academic Unpaid Enrollment Room and Supported student declines, Resources board research accounts including

available at https://www2.ed.gov/about/offices/list/ope/heerflostrevenuefaqs.pdf).

b)

Estimated Amount \$ 0.00

receivable or other student account debts (including tuition, fees, and institutional charges) Estimated Amount

\$49,526.00

Estimated Amount \$ 0.00

reduced tuition, fees, and institutional charges Estimated Amount \$0.00 Estimated Amount \$ 0.00

Summer terms and camps

Estimated Amount \$ 0.00

Auxiliary services sources

Estimated Amount \$ 0.00

Cancelled ancillary events

Estimated Amount \$ 0.00

Disruption of food service

Estimated Amount \$ 0.00

Dormitory services

Estimated Amount \$ 0.00

Childcare services

Estimated Amount \$ 0.00

Use of facilities or venues, including external events such as weddings, receptions, or conferences (other than

facilities associated with sectarian instruction or religious worship)

Estimated Amount \$ 0.00

Bookstore revenue

Estimated Amount \$ 0.00

Parking revenue

Estimated Amount \$ 0.00

Lease revenue

Estimated Amount \$ 0.00

Royalties

Estimated Amount \$ 0.00

Other operating revenue

Estimated Amount \$ 0.00

Total (a)(1) lost revenue funds

Total (a)(2) lost revenue funds

Total (a)(3) lost revenue funds

TOTAL LOST REVENUE HEERF

\$49,526.00

\$0.00

\$0.00

\$49,526.00

	to sum to amounts reported in 9a
c)	Briefly describe the "other operating revenue" reported above:
	Brief description
nrol	Ilment - Academic
nrol	Ilment - Academic
nro l	Ilment - Academic Provide the unduplicated count of students who were enrolled at least once as a degree/certificate seeking student within the reporting period and their enrollment status at the end reporting period. The three statuses (completed,
	Provide the unduplicated count of students who were enrolled at least once as a degree/certificate seeking student within the reporting period and their

a) Complete the following table for the applicable reporting period

Number of degree/certificate seeking students

Number of degree/certificate seeking students who completed a program at your institution during the reporting period Number of degree/certific seeking stude who did no complete dur the reportin period but we still enrolled your instituti (i.e., last enrollment record at the of the reporti period is not withdraw record.

Academic level UNDERGRADUATE STUDENTS For students in both undergraduate and graduate categories, classify as a graduate student	Number	Number	Number
	1,373	321	810
Academic level GRADUATE STUDENTS For students in both undergraduate and graduate categories, classify as a graduate student	Number	Number	Number
	325	123	168
Pell grant status (undergraduates only) PELL GRANT RECIPIENTS Designate the student as a Pell grant recipient if the student was a Pell grant recipient at any time within the applicable reporting period	Number	Number	Number
	657	136	395
Pell grant status (undergraduates only) NON-PELL GRANT RECIPIENTS Designate the student as a Pell grant recipient if the student was a Pell grant recipient at any time within the applicable reporting period	Number	Number	Number
	716	185	415
Enrollment intensity PART-TIME For students who had multiple enrollment intensities, classify as full-time	Number	Number	Number
	236	67	107
Enrollment intensity FULL-TIME For students who had multiple enrollment intensities, classify as full-time	Number	Number	Number
	1,462	377	871

Enrollment - Race

10) Provide the unduplicated count of students who were enrolled at least once as a degree/certificate seeking student within the reporting period and their enrollment status at the end reporting period. The three statuses (completed, withdrawn, and still enrolled) need to add up to the total number of students enrolled.

Enrollment status for all degree/certificate-seeking students for the current reporting period

a) Complete the following table for the applicable reporting period

	Number of degree/certificate seeking students	Number of degree/certificate seeking students who completed a program at your institution during the reporting period	Number of degree/certific seeking studer who did not complete duri the reporting period but we still enrolled a your institutio (i.e., last enrollment record at the e of the reporting period is not withdraw reco
Race/ethnicity (IPEDS categories) AMERICAN INDIAN OR ALASKA NATIVE	Number	Number	Number
	10	2	6
Race/ethnicity (IPEDS categories) ASIAN	Number	Number	Number
	11	5	3

Race/ethnicity (IPEDS categories) BLACK OR AFRICAN AMERICAN	Number	Number	Number
	102	11	66
Race/ethnicity (IPEDS categories) HISPANIC/LATINO	Number	Number	Number
	35	1	27
Race/ethnicity (IPEDS categories) NATIVE HAWAIIAN OR OTHER PACIFIC ISLANDER	Number	Number	Number
	7	3	3
Race/ethnicity (IPEDS categories) WHITE	Number	Number	Number
	1,348	390	754
Race/ethnicity (IPEDS categories) TWO OR MORE RACES	Number	Number	Number
	53	4	37
Race/ethnicity (IPEDS categories) RACE/ETHNICITY UNKNOWN	Number	Number	Number
	65	16	34
Race/ethnicity (IPEDS categories) NONRESIDENT ALIEN	Number	Number	Number
	67	12	48

Enrollment - Gender/Age

Provide the unduplicated count of students who were enrolled at least once as a degree/certificate seeking student within the reporting period and their

enrollment status at the end reporting period. The three statuses (completed, withdrawn, and still enrolled) need to add up to the total number of students enrolled.

Enrollment status for all degree/certificate-seeking students for the current reporting period

a) Complete the following table for the applicable reporting period

	Number of degree/certificate seeking students	Number of degree/certificate seeking students who completed a program at your institution during the reporting period	Number of degree/certifica seeking studen who did not complete durin the reporting period but wer still enrolled a your institutio (i.e., last enrollment record at the er of the reportin period is not a withdraw record
Gender (IPEDS categories) WOMEN	Number	Number	Number
	1,077	301	605
Gender (IPEDS categories) MEN	Number	Number	Number
	621	143	373
Age (IPEDS categories) AGES 25 AND OLDER	Number	Number	Number
	711	243	339
Age (IPEDS categories) AGES 24 AND YOUNGER	Number	Number	Number
	987	201	639
Age (IPEDS categories) AGE NOT AVAILABLE IN ADMINISTRATIVE RECORDS (E.G.,	Number	Number	Number
	O	O	O

FTE Positions

Provide the number of full-time equivalent (FTE) positions as of the listed reporting dates by IPEDS categories. (The number of FTE positions includes all staff regardless of whether the position is funded by Federal, State, local, or other funds—including instructional and non-instructional staff and contractors—and equals the sum of the number of full-time positions plus the full-time equivalent of the number of part-time positions).

Instructional Staff

An occupational category that is comprised of staff who are either: 1) Primarily Instruction or 2) Instruction combined with research and/or public service. The intent of the Instructional Staff category is to include all individuals whose primary occupation includes instruction at the institution.

Full-time equivalent (FTE) positions as of November 1, 2023

86

Non-Instructional Staff

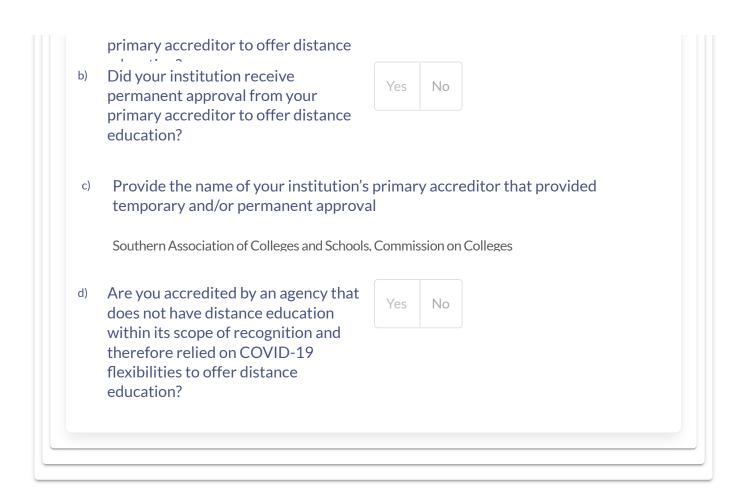
Full-time equivalent (FTE) positions as of November 1, 2023

146

Accreditor Approval

- Did your institution receive approval from your primary accreditor to offer distance education after the start of the national emergency?
- a) Did your institution receive temporary approval from your





Site Resources

- About the Data
- **3** Grantee Help
- Data Download
- API Documentation
- Glossary
- **ESF** Contacts
- About the Data
- ② Grantee Help

 ▲ Data Download
- API Documentation
- Glossary
- **ESF** Contacts



Website Policies

Looking for U.S. government information and services? **Visit USA.gov** Looking for U.S. government information and services? **Visit USA.gov**

U.S. Department of Education

Contact Us
1-800-USA-LEARN

U.S. Department of Education

